

RBA Fixed Income Insights



August 4th, 2021

From cornering the market to backed in a corner

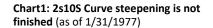
The Federal Reserve entered 2021 with an explicit message to investors: By keeping rates low and monetary policy loose, they would encourage a hot economy and would not fear inflation. With this mandate, the rates market priced an epic steepening of the 2s10s yield curve (10-year interest rates going up more than 2-year rates), going from 0.80% to 1.60% in a matter of 3 months — a 2 standard deviation event on par with the "taper tantrum," the Great Financial Crisis, and 9/11. But since the peak of the reflation exuberance, we have seen something entirely different: a skittish Treasury market reflecting fears of secular stagnation at best, recession at worst. With 10-year yields now down to 1.16% and the 2s10s yield curve at 1.0%, we are left asking, has a new Treasury bull market begun?

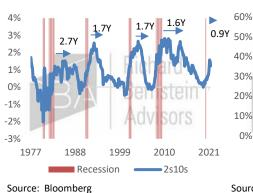
Our analysis suggests that this is one of the rare times where the rates market is pricing in a situation that is unlikely to occur. If current bond pricing is correct, this would be the shortest post-recession steepening cycle by 9 months (Chart 1); something that we see as improbable given strong corporate profits, corporate deleveraging, falling default rates, significant fiscal and monetary stimulus, and technical pressures.

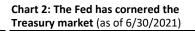
There are 4 main drivers of Treasury yields: economic growth (we measure using the Leading Economic Indicators*, LEI), inflation (we measure based on the Consumer Price Index, CPI), the size of the Fed's Balance Sheet and the Fed Funds rate. All but the Fed Funds rate point to higher rates. For example, the rate of change of the CPI is the highest in decades, LEIs continue to remain strong as the economy re-opens, and just last week Chair Powell reiterated the committee's intention to reduce its purchases of Treasuries in coming guarters, which alone should cause yields to rise. Further, the Fed's cornering of 10-20-year government bonds (Chart 2) and the subsequent reduction in free float has likely exacerbated yield moves both to the upside and downside; and the unwind of such market manipulation should result in not only higher rates but more volatility.

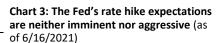
On the other hand, the Fed couldn't be more explicit about their desire to keep the Fed Funds rate low to generate strong inflation and growth: Members forecast just 2 hikes over the next 2 years (Chart 3). Such a slow path of normalization shouldn't slow the economy, and in fact, when coupled with reducing asset purchases, should steepen the yield curve. For these technical and fundamental reasons, we believe investors should remain in low duration assets and be wary of a market trading on a narrative rather than on fundamentals.

> 7.204 20-204











2:54 5:14

0.14

60%

40%

30%

20%

10%

0%

Source: Bloomberg, Federal Reserve

Source: NY Federal Reserve Bank

* The Conference Board's Leading Economic Indicators include 10 economic components including Average Weekly Hours, Building Permits, Consumer Expectations, Initial Jobless Claims, among others. For a full definition see <u>https://conference-board.org/data/bcicountry.cfm?cid=1</u>

Michael Contopoulos

Director of Fixed Income

Please feel free to contact your regional portfolio specialist with any questions:

Phone: 212 692 4088 Email: sales@rbadvisors.com

Nothing contained herein constitutes tax, legal, insurance or investment advice, or the recommendation of or an offer to sell, or the solicitation of an offer to buy or invest in any investment product, vehicle, service or instrument. Such an offer or solicitation may only be made by delivery to a prospective investor of formal offering materials, including subscription or account documents or forms, which include detailed discussions of the terms of the respective product, vehicle, service or instrument, including the principal risk factors that might impact such a purchase or investment, and which should be reviewed carefully by any such investor before making the decision to invest. RBA information may include statements concerning financial market trends and/or individual stocks, and are based on current market conditions, which will fluctuate and may be superseded by subsequent market events or for other reasons. Historic market trends are not reliable indicators of actual future market behavior or future performance of any particular investment which may differ materially, and should not be relied upon as such. The investment strategy and broad themes discussed herein may be inappropriate for investors depending on their specific investment objectives and financial situation. Information contained in the material has been obtained from sources believed to be reliable, but not guaranteed. You should note that the materials are provided "as is" without any express or implied warranties. Past performance is not a guarantee of future results. All investments involve a degree of risk, including the risk of loss. No part of RBA's materials may be reproduced in any form, or referred to in any other publication, without express written permission from RBA. Links to appearances and articles by Richard Bernstein, whether in the press, on television or otherwise, are provided for informational purposes only and in no way should be considered a recommendation of any particular investment product, vehicle, service or instrument or the rendering of investment advice, which must always be evaluated by a prospective investor in consultation with his or her own financial adviser and in light of his or her own circumstances, including the investor's investment horizon, appetite for risk, and ability to withstand a potential loss of some or all of an investment's value. Investing is subject to market risks. Investors acknowledge and accept the potential loss of some or all of an investment's value. Views represented are subject to change at the sole discretion of Richard Bernstein Advisors LLC. Richard Bernstein Advisors LLC does not undertake to advise you of any changes in the views expressed herein.

WEBSITE: RBAdvisors.com

PHONE: 212-692-4088

TWITTER: @RBAdvisors